13 September 2023 11:55 BST



COMPANY NOTE

Immutep Limited (IMM-AU)

Fully exploiting LAG3 oncology game changer

KEY TAKEAWAY

With more than a dozen products in clinical development, LAG-3 is a major focus in cancer immunotherapy for both biotech and large pharma. The approval of BMS's Opdualag (anti-PD-1 and anti-LAG-3) in 2022 marked the first significant approval of an immune checkpoint inhibitor ("ICI") beyond the CTLA-4 or the PD-1 / PD-L1 pathways. Immutep is unique in exploiting both the immune inhibitory and activating potential of the LAG-3 pathway. Its own LAG525 LAG-3 ICI is out-licensed to Novartis. Ideally suited and proven for combination therapy, Immutep's lead in-house LAG-3-based antigen presenting cell activator efti is already generating impressive news flow from late-stage trials. These include the read-out of a Phase 2b study and planning of a registrational Phase III study with prembrolizumab ("pembro") in NSCLC, the readout of a Phase 2b with pembro in head and neck cancer ("HNSCC") and the initiation of a Phase 2 / 3 with chemo in metastatic breast cancer. Beyond cancer, IMM's IMP761 is targeting the LAG-3 pathway to combat autoimmune diseases. With positive feedback from the FDA on TACTI-004 registrational trial and Fast Track designation, we believe efti to be on course to reach market for NSCLC by 2026E and reach a peak sales of almost \$6.5bn from NSCLC alone. With a Phase II / III in mBC now underway and FDA Fast Track Designation in 1st line HNSCC currently in Phase 2b we reiterate our OUTPERFORM recommendation with our SoTP valuation at a TP A\$2.8 per share.

LAG-3 pathway provides potential step change in cancer therapy: In our view, the successful development of drugs targeting the LAG-3 pathway constitutes one of the most significant advances in cancer immune therapy since the first approval of the PD-1/L1 ICIs more than a decade ago. Immutep is uniquely placed with late stage in-house LAG3 pathway.

Efti-pembro superior to other approved therapies: In NSCLC patients with PD-L1 TPS ≥1% (the population for which efti holds FDA Fast Track), efti-pembro combo achieved median OS of 25 months, compared to just 16 months for pembro monotherapy and 15.8 - 23.3 months for anti-PD1 plus chemo. Coupled with the superior safety and duration of response profile, efti-pembro is poised to be the preferred treatment over the current SoC.

Efti's tolerability allows it to access the most difficult-to-treat population: Patients with low and negative PD-L1 expression are notoriously difficult to target with existing approved therapies, yet they make up c.70% of 1st line NSCLC patients. Efficacy data from TACTI-002 Phase 2 1st line NSCLC shows efti + pembro generated ORRs of 44.7% and 31.3% compared to pembro alone ORRs of 16.8% and 10.7% in low PD-L1 (TPS 1-49%) and PD-L1 negative (TPS <1%) expressing patients respectively. Efti continues to generate robust data in these difficult to treat patient cohorts.

Efti-pembro-chemo triple therapy extends treatable population: Data from INSIGHT-003 Phase 1 trial in 1st line NSCLC shows the triplet efti-pembro-chemo is safe and well tolerated, prompting study expansion to 50 patients. Promising efficacy data demonstrates the triple combo elicited an ORR of 65% in patients with PD-L1 TPS <50% compared to an ORR of 40.8% for the same patient cohort treated with anti-PD-1 + chemo reported from a registrational trial. The triple therapy looks to extend the current pembro-chemo SoC, expanding the treatable patient population by offering both chemo and chemo-free combos.

NSCLC opportunity in excess of \$6bn: The bulk of MSD's \$20.9bn pembro revenues come from NSCLC and with key patents due to expire on pembro, MSD is under pressure for a new combination product for patent extension after the failure of their anti-TIGIT. With increased penetration from the substitution for chemo and triple therapy, we estimate that global peak revenues for efti in NSCLC could reach \$6.5bn.

Immutep is still significantly undervalued by investors: With a Phase III ready candidate and FDA fast track designation in two indications, Immutep looks significantly undervalued at current levels.

OUTPERFORM

Target Price AUD2.880 Current Price AUD0.285

1 142 3

903.050

FINANCIAL SUMMARY	
Net Cash/Debt (M):	20.00
MARKET DATA	
Current Price:	AUD0.285
Target Price:	AUD2.880
52 Week Range:	AUD0.420 - AUD0.225
Total Enterprise Value:	222
Market Cap (M):	344
Shares Out (M):	1,187.3

Float (M):

Average Daily Volume:

EQUITY RESEARCH

DR. CHRIS REDHEAD Research Analyst T +44 (0) 203 859 7725 chris.redhead@goetzpartners.com

ALEXANDRA WALSH Junior Equity Research Analyst T +44 (0) 203 859 7725 alexandra.walsh@goetzpartners.com



Source: Factset

This is a marketing communication. For professional investors and institutional use only. The information herein is considered to be an acceptable minor non-monetary benefit as defined under FCA COBS 2.3A19(5).GPSL is authorised and regulated by the Financial Conduct Authority (FRN 225563). GPSL does and seeks to do business with companies / issuers covered in its research reports. As a result, investors should beaware that GPSL may have a conflict of interest that could affect the objectivity of this research report. Investors should consider this research report as only a single factor in making their investment decision. GPSL has a formal client relationship with Immutep Limited.

Contents

COMPANY OVERVIEW	. 1
INVESTMENT THESIS	. 2
News flow	3
LAG-3 A MAJOR NEW FOCUS IN CANCER THERAPY	. 4
LAG-3; a validated immune checkpoint target	. 4
The LAG-3 clinical landscape	4
Unique positoning of Immutep's efti	5
Immutep looking beyond cancer	5
Efficacy in multiple cancers and drug combinations	. 6
Positive data across multiple cancer indications	6
Efti ideally suited for combination therapy	6
FINANCIAL FORECASTS	. 7
Product sales	. 7
Sum of the parts (SoTP) valuation	
Immutep is significantly under valued compared to peers	
Immutep against sector comparables	
LIST OF FIGURES	



Company overview


Listed on the ASX ("IMM") and with ADR's traded on NASDAQ ("IMMP"), Immutep is uniquely focused on the development of cancer and immunotherapies utilising Lymphocyte Activation Gene-3 ("LAG-3"). With its HQ in Sydney, Australia and operations in Germany, France and the USA, Immutep has established a pipeline of in-house and large-pharma-out-licensed programmes which utilise LAG-3's dual role as both an activator and inhibitor of the adaptive / innate immune system (FIGURE 1). With a recent capital raise of A\$80m, the company is fully funded to carry their late stage programs through to early 2026E.

The lead asset, eftilagimod ("efti"), is a first-in-class soluble LAG-3 protein targeting MHC Class II ligands on antigen-presenting cells ("APC"), and is uniquely positioned to improve clinical outcomes from standard of care ("SoC") therapies. It mediates the activation of APCs (e.g., dendritic cells, monocytes), triggering a broad immune response that includes significant increases in cytotoxic CD8+ T cells and CD4+ helper T cells, along with increased IFN-γ and CXCL10 to recruit and drive an immune response against the cancer. Immutep's other wholly owned asset is IMP761, a LAG-3 agonist to suppress the immune system to treat autoimmune conditions, which is currently undergoing IND-enabling studies.

Immutep has three core late-stage programms with efti in combination with anti-PD-1 or chemotherapy in non-small cell lung cancer ("NSCLC"), head & neck squamous cell carcinoma ("HNSCC") and metastatic breast cancer ("mBC"), showing clinical efficacy and safety across multiple cancers. With recent data in NSCLC showing initial median overall survival ("OS") of 25 months following treatment of efti + pembro in patients with ≥1% PD-L1 expression, planning for a registrational trial is now underway. Promising data of efti + pembro in 2nd line HNSCC showed an overall response rate ("ORR") of 29.7% regardless of PD-L1 expression and in patients with a PD-L1 combined positive score of ≥20 generated a response rate of 60%. Futher, efti has shown synergy in combination with chemotherapy in the AIPAC breast cancer trial, with a Phase II / III trial now initiated. Additionally INSIGHT-003 Phase I, the triple therapy trial with efti + pembro + chemo in 1L NSCLC, seeks to further expand the treatable patient population which is so far reporting an ORR of 65% in patients with PD-L1 TPS <50%.

With two FDA Fast Track Designations for efti in combination with pembro in 1L NSCLC and in 1L HNSCC, Immutep is well placed to accelerate the late stage programs. Led by experienced CEO Marc Voigt, Immutep has a strong cash position of A\$123.4m. Now financed through to early 2026E, the company is in a position to progress the late-stage clinical development of efti across multiple cancer indications and engage in discussions with potential partners.

FIGURE 1: Pipeline



Source: Company data

This is a marketing communication. For professional investors and institutional use only. The information herein is considered to be an acceptable minor non-monetary benefit as defined under FCA COBS 2.3A19(5).GPSL is authorised and regulated by the Financial Conduct Authority (FRN 225563). GPSL does and seeks to do business with companies / issuers covered in its research reports. As a result, investors should beaware that GPSL may have a conflict of interest that could affect the objectivity of this research report. Investors should consider this research report as only a single factor in making their investment decision. GPSL has a formal client relationship with Immutep Limited.



Investment thesis

Immutep is the only company currently exploiting the full potential of the LAG- 3 pathway. With more than a dozen products in clinical development, LAG-3 is already a major focus in cancer immunotherapy for both biotech and large pharma. With limited progress from other approaches, the approval of BMS's Opdualag (anti-PD-1 and anti-LAG-3) in 2022 marks the first approval of an ICI target beyond that of CTLA-4 or the PD-1 / PD-L1 pathway. Immutep is unique as it looks to harness both the inhibitory and stimulatory elements of this potent immune pathway. While the majority of LAG-3 products in development, including Immutep's own LAG525 outlicensed to Novartis, focus on taking the brake off T-Cell response, Immutep's lead in-house product efti acts as an upstream stimulator of antigen presenting cells. Beyond cancer IMM's IMP761 is targeting the LAG-3 pathway to combat autoimmune diseases.

Immutep's lead asset efti is unique in the LAG-3 landscape. The soluble LAG-3 fusion protein interacts with MHC class II on antigen presenting cells ("APC"), initiating and driving a potent immune response with an arsenal of anti-cancer cells and soluble mediators to overcome the supressive tumour environment. By focusing not at the T cell level but by activating and driving an anti-cancer immune cascade by interacting with APCs, efti has shown to deliver impressive data across multiple solid cancers when combined with other ICI therapy and / or chemo.

LAG-3 candidates have so far been the only drugs to safely show synergy in combination with existing ICIs. As highlighted by Merck's recent anti-TIGIT vibostolimab/PD-1 disappoinment, effective combinations to boost existing ICIs has been notoriously difficult. Efti has generated outstanding safety and efficacy data beyond that of the current standard of care, in combination with PD-1 in NSCLC and HNSCC, being awarded FDA fast track designation in both indications. With a registrational Phase III trial now in the works for NSCLC, no approved drug has displayed the synergies shown with efti + ICI in NSCLC bar chemo, meaning an efti combination treatment could offer a chemo-free alternative. Further, efti has also shown robust data in mBC in combination with chemotherapy, which has led to the initiation of a Phase II / III study. Immutep is also generating positive data in a Phase I triple combination trial of efti + chemo + PD-1 in NSCLC, showcasing the safety and combinational power of efti. The broad utility of efti across solid cancer indications looks set to mimic that of pembrolizumab (which generated sales of \$20.9bn in 2022) due to its pipeline-in-a-product nature, our peak revenue estimates for efti approach \$8bn, taking the three core indications into account.


With increased interest in LAG-3 as a target and the recent cash raise of A\$80m, placing Immutep in a cash position of A\$123.4m at YE2023A. Immutep is well placed to carry efti over the finish line in three core cancer indications and be in a position to start first-in-human trials for their autoimmune disease candidate if the pre-clinical readout is positive. Given the impending PD-1 / PD-L1 biosimilars launch on the horizon and quest for combination products both from a patient benefit and patent protection standpoint, we believe that Immutep has become a very attractive aquisition target for large pharma in the oncology space.

On the basis of our revenue estimates, our SoTP ("Sum of the Parts") valuation indicates a valuation of A\$2.4bn or A\$2.8 per share.

Big pharma eyeing up LAG-3 as a target

Efti targets the LAG-3 pathway in a completely unique way

FIGURE 2: Efti revenue forecasts



Source: goetzpartners Research estimates Warning Note: Forecasts are not a reliable indicator of future results or performance. The return may increase or decrease because of currency fluctuations.



News flow

We anticipate positive news flow throughout 2023 / 2024E (FIGURE 3), as the three core late-stage programs progress including the Phase III TACTI-004 trial planning for 1L NSCLC, the top-line readout of TACTI-003 Phase IIb and ongoing updates from AIPAC-003 Phase II / III following the first patient dosed. Additional updates from the Phase II TACTI-002 in 1L NSCLC and from the triple combination Phase I INSIGHT-003 trial are also expected. Progress from IMP761, Immutep's autoimmune candidate, as it undergoes IND-enabling studies will guide the potential for beginning first in human trials. Although IMM has no control over the investigator-led studies and partnered programs, updates from these programs including INSIGHT-005 and EFTISARC-NEO, will continue to strengthen Immutep's position in the LAG-3 field as a broad combination partner with chemo, radiotherapy and immune checkpoint inhibitors across multiple indications.

FIGURE 3: Expected news flow for Immutep in 2023 / 2024E

TACTI-002	Updates from TACTI-002 phase 2 trial in 1st line NSCLC
TACTI-003	Complete enrollment for TACTI-003 phase 2b and topline readout
TACTI-004	Updates on the planning and commencement for phase 3 trial in 1L NSCLC
INSIGHT-003	Updates from the triple combination therapy phase 1 trial in 1L NSCLC
AIPAC-003	Updates on the phase 2 enrollment for metastatic breast cancer
IMP761	Updates from IND-enabling studies

Source: Company data



LAG-3 a major new focus in cancer therapy

LAG-3; a validated immune checkpoint target

LAG-3 now a validated ICI target

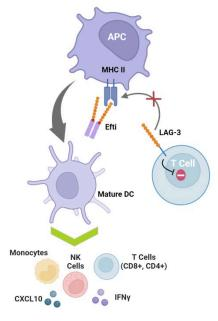
Immune checkpoint inhibitors ("ICI") have transformed the treatment of a number of major cancers yet all recently approved ICIs have been me-too approvals of the first ICIs targeting CTLA-4, PD-1 and PD-L1. The approval of BMS's opdualag which is a fixed dose combination of a LAG-3 inhibitor (relatlimab) and an anti-PD-1 therapy (nivolumab) in 2022, was the first significant progress beyond CTLA-4 and PD-1/L1. Opdualag approval has now validated LAG-3 as an effective target and futher as a target to be used in combination with existing ICI targeting agents. This has ignited renewed interest in the LAG-3 field and notably Immutep, as they are the only pure-play LAG-3 experts.

FIGURE 4: Timeline of first ICI target approvals



Source: goetzpartners Research

FIGURE 5: Efti mechanism of action

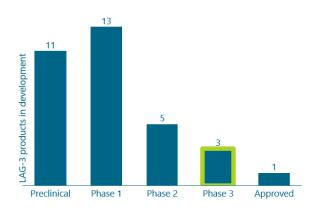


Source: goetzpartners Research, Created with BioRender.com

The LAG-3 clinical landscape

Following on from BMS's opdualag approval in 2022, targeting LAG-3 has gained more attention. Merck and Regeneron are the most advanced with their LAG-3 inhibitor candidates favezlimab and fianlimab, respectively. Combination treatment, by blocking both LAG-3 and PD-1 inhibitory signalling to overcome T cell resistance, is the backbone of the LAG-3 clinical landscape. The LAG-3 landscape can be broken down into two core modalities: antibody inhibitors and LAG-3 bispecifics. With efti as a standalone unique fusion protein immune activator, it doesn't fit into one of the categories. Immutep is the leading contributer to the LAG-3 clinical landscape in terms of products developed, with four different approaches. With their lead asset efti having a unique MOA to the rest of the products and now entering late stage trials in multiple cancer indications. Immutep are the LAG-3 experts having outlicensed their LAG-3 inhibitor to Novartis (ieramilimab) and also being the originator of the only two LAG-3 autoimmune candidates, one of which they have licensed to GSK, and IMP761 which they are taking through preclinical studies.

FIGURE 6: Number of LAG-3 targeted products in development



Note: Immutep's efti is in the Phase 3 category as it is phase 3 ready and trial planning underway

This is a marketing communication. For professional investors and institutional use only. The information herein is considered to be an acceptable minor non-monetary benefit as defined under FCA COBS 2.3A19(5).GPSL is authorised and regulated by the Financial Conduct Authority (FRN 225563). GPSL does and seeks to do business with companies / issuers covered in its research reports. As a result, investors should beaware that GPSL may have a conflict of interest that could affect the objectivity of this research report. Investors should consider this research report as only a single factor in making their investment decision. GPSL has a formal client relationship with Immutep Limited.



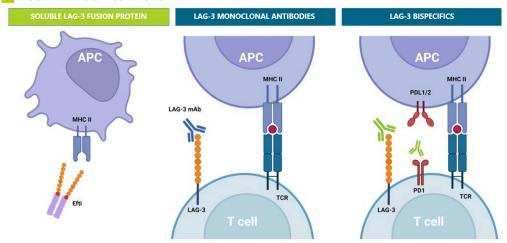
Efti initiates an anti-cancer

response

Unique positioning of Immutep's efti

Unlike the rest of the LAG-3 cancer landscape which aims to block LAG-3 to prevent the inhibitory T cell signalling in combination with another immune checkpoint blocking agent, efti is unique in its structure and mechanism of action. It is the only soluble recombinant LAG-3 approach with extracellular LAG-3 domains fused to an IgG1 Fc region. Efti can therefore interact with MHC class II on APCs as if it were membrane bound to the T cells, but without the inhibitory T cell effects. Efti enhances the activation of APCs, engaging the innate immune system and orchestrating an anti-cancer immune response with increased cytotoxic T cells and IFN-y production. Unlike the other players in the LAG-3 landscape that focus on blocking checkpoints on the T cell, efti is an immune activator and interacts with the immune cells that are responsible for initiating and driving an anti-cancer response.

FIGURE 7: LAG-3 mechanisms



Source: goetzpartners Research, Created with BioRender.com

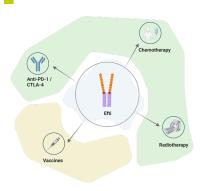
Immutep looking beyond cancer

Autoimmune diseases affect around 10% of the population with loss of T cell tolerance being the root cause of most autoimmune diseases. With Immutep being the originator of the only two LAG-3 targeted therapies for autoimmune disease, having outlicenced one to GSK. GSK's asset is a depleting antibody, binding to LAG-3 and inducing cellular clearance of T-cells expressing LAG-3. It was shown in trials to deplete LAG-3+ cells in the blood and reduce the expression of proinflammatory genes. Immutep has developed a proprietary LAG-3 autoimmune candidate; IMP761. A monoclonal antibody agonist targeting LAG-3, increasing the natural LAG-3 mediated T-cell supression. It is currently in preclinical studies for safety and toxicology, with the hopes to enter the clinic later next year. Immutep's recent capital raise of A\$80m will power the late stage efti trials for cancer indications, but can also fund the first in human trials for IMP761, should the preclinical readouts remain promising, tapping into the large autoimmune disease market.

Utilising the LAG-3 pathway in autoimmune disease

goetzpartners

FIGURE 8: Efti combo applications



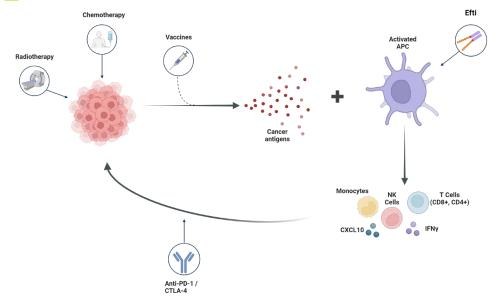
Source: goetzpartners Research, Created with BioRender.com

Efficacy in multiple cancers and drug combinations

Positive data across multiple cancer indications

Efti is being trialled in multiple cancer indications and with various combination therapies and when viewed in full, the trials all show that efti is a safe and effective cancer therapeutic with broad applicability. The three core late stage programs in NSCLC, HNSCC and mBC are providing key data for efti's combination with pembrolizumab and with chemo. In 1L NSCLC efti + pembro treatement has generated an initial mOS of 25 months in patients with ≥1% PD-L1 expression, outperforming all current approved treatments. Data presented at ASCO 2023 for 2L HNSCC with efti + pembro treatment showed ORR of 29.7% and CR of 13.5% regardless of PD-L1 expression, and in patients with a PD-L1 combined positive score of ≥20 generated a response rate of 60%. In mBC efti is being trialled in combination with chemo in an integrated registrational Phase II / III trial. In the phase IIb trial efti + chemo treatment significantly increased the number of monocytes, CD4 T cells, CD8 T cells in patients which is linked to the improved OS in the treated group versus the chemo alone group. This finding has driven the initiation of a Phase I triple therapy efti + pembro + chemo trial in NSCLC which has so far reported a 67% response rate and 91% DCR. Furthermore, an investigator led Phase II study in soft tissue sarcoma is evaluating the combo of efti + pembro + radiotherapy. Efti continues to generate a robust safety profile as it progresses through the various indications and combination treatments.

FIGURE 9: Efti's central role in driving an anti-cancer immune response



Efti already in combo trials with chemo / radiotherapy / ICI's

Source: goetzpartners Research, Created with BioRender.com

Efti ideally suited for combination therapy

Acting as an upstream activator of antigen presenting cells, efti turns multiple key components of the immune system's response to cancer. These include the expansion and proliferation of various immune cells as well as the release of natural immune regulators that also enhance cancer immunity. These actions, combined with its innate safety and tolerability, make efti an ideal candidate for combination therapy. Efti has already shown synergy with Anti-PD-1 / L-1 antibodies and chemotherapy, an open label Phase II study is planned to investigate potential synergy with radiotherapy. The TACTI-004 Phase III trial is planned for a superiority test against a strong comparator arm of ipilimumab + nivolumab + doublet chemo which will drive patient recruitment and showcase efti's efficacy, durablity and safety.

As highlighted in our May 2023 Compass Oncology Industry Research Report, there is also a resurgence in interest in cancer vaccines; particularly those based on the use of mRNA. However, while mRNA vaccines were clearly found to be effective against COVID, their utility may be restricted by a cumbersome synthetic process potentially unsuitable for multi-antigen vaccine production and a poor CD8 response. While work arounds might be found to improve synthesis sufficiently to enable production of multi-antigens, the lack of a cellular CD8 response critical for cancer vaccines may pose a significant barrier. Therefore combination with efti's CD8 stimulatory effect could provide a solution.

Efti could provide a solution to mRNA vaccine lack of critical cellular CD8 response

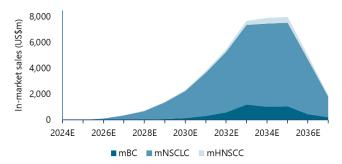


Financial forecasts

Product sales

Although Immutep is expected to receive revenue from it's other partnered programmes most immediately from LAG525, in the absence of direct competition efti is clearly the most significant revenue driver. We estimated peak efti revenues of around \$7.9bn generating royalties of \$2.8bn (FIGURE 10).

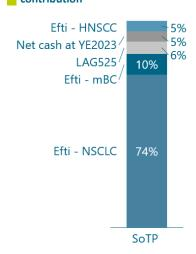
FIGURE 10: Efti revenue forecasts



Source: goetzpartners Research estimates

Warning Note: Forecasts are not a reliable indicator of future results or performance. The return may increase or decrease because of currency fluctuations.

FIGURE 11: Relative product value contribution



Source: goetzpartners Research
Warning Note: Forecasts are not a reliable indicator of future
results or performance. The return may increase or decrease
because of currency fluctuations.

Sum of the parts (SoTP) valuation

Our SoTP valuation yields a fair value of A\$2.8 / share with NSCLC accounting for 74% of the value (FIGURE 11). This indicates substantial upside from current share price (FIGURE 12) based on risk-adjusted net present values ("rNPVs") for efti in mBC, lung and head & neck cancer, LAG525 in multiple tumours, (all discounted using a WACC of 14%) and net cash at YE2023. Now fully funded until early 2026E and with the expectation of efti starting its registrational Phase III trial in NSCLC in H1/2024E and additional data readouts, we believe that the company has a strong chance of out-licensing efti or being potentially acquired. In the light of the recent data, we have increased our probability of success for the 3 late stage in-house programs (FIGURE 12).

FIGURE 12: Immutep sum-of-the-parts valuation

	-		Peak sales		NPV		Adj. NPV	NPV/sh
Product	Indications	Stage	(\$m)	Year	(A\$m)	Prob.	(A\$m)	(A\$)
Eftilagimod alpha	mBC	Phase II/III	1,195	2032E	392	60%	235	0.272
Eftilagimod alpha	mNSCLC	Phase II	6,483	2035E	2,762	65%	1,795	2.073
Eftilagimod alpha	mHNSCC	Phase IIb	443	2035E	178	65%	116	0.133
LAG525	Cancer	Phase II	4,000	2033E	245	65%	159	0.184
Net cash at YE2023					123	100%	123	0.142
Fair value					3,701		2,429	2.804
Current share price (A\$)							0.280
Upside								902%

Source: goetzpartners Research estimates. Warning Note: Forecasts are not a reliable indicator of future results or performance.

The return may increase or decrease because of currency fluctuations.

Immutep is significantly under valued compared to peers

Immutep looks significantly undervalued based on the acquisition values and market caps of its oncology peers. The immune-oncology space is dominated by big pharma players. Small and medium-size companies have been consistently acquired by larger players. We have assumed an out-licensing deal, but a potential acquisition could also be likely. Immutep's clinical collaboration with MSD makes it an obvious choice, but Pfizer and Merck KGaA have also indicated interest in efti in their investigator led trials.

Immutep against sector comparables

FIGURE 13 is a selection of recent oncology transactions and can be taken as a guide for potential Immutep acquisition values. Amgen's 2021 acquisition of Five Prime Therapeutics is a suitable comparable and, like efti, their lead candidate bemarituzumab was Phase III-ready at the time of acquisition, with shares bought out for approximately \$1.9bn. The main indication of bemarituzumab is



in gastric cancer, which is now in Phase III with chemotherapy and nivolumab, and there are also Phase I trials in bladder and NSCLC. Comparisons can be drawn between Immutep and Turning Point Therapeutics, acquired by BMS in June 2022 for \$4.1bn, given the focus on their NSCLC (albeit targeting oncogenic drivers ROS-1 and NTRK) therapeutics with differentiated DoR from early-stage trial data which efti similarly shows in chemo-free efti+pembro trials in NSCLC. In contrast, Takeda's \$525m acquisition of Maverick Therapeutics is less comparable despite its Phase I / II trial, given the limited expansion of the lead candidate (an EGFR-CD-3 T-cell engager) across indications, which is a major advantage of efti. With few big pharma immuno-oncology acquisition targets for phase III-onwards assets, Immutep could be a uniquely high-value target for large pharma suitors to acquire.

FIGURE 13: Valuations of comparative M&As

Target company	Location	Acquiring Company	Location	Value (milestones)	Date	Type of deal	Lead asset	Stage at time of deal
FivePrime ⁻		AMGEN		\$1.9bn	March 2021	Full company acquisition	bemarituzumab (FGFR2b antibody)	Phase III ready (positive phase II data)
VELOSBIO		MERCK		\$2.75bn	November 2020	Full company acquisition	VLS-101 (ROR1 ADC)	Phase II
ARVINAS		Pfizer		\$1bn (+\$1.4bn)	July 2021	Single asset commercial rights	Arv-471 (ER degrader)/Arv- 110 (AR degrader)	Phase II
immun•gen.		Lilly		\$13m (\$1.7bn)	February 2022	Multi asset commercial rights	Camptothecin ADCs	-
TRILLIUM	1+1	₹ Pfizer		\$2.26bn	August 2021	Full company acquisition	2x SIRPα-Fc fusion proteins	Phase I/II
Turning Point		ر ^{اآا} Bristol Myers Squibb"		\$4.1bn	June 2022	Full company acquisition	Repotrectinib (tyrosine kinase inhibitor)	Phase I/II
MAVERICK THERAPEUTICS		Takeda	•	\$525m	March 2021	Full company acquisition	TAK-186 (EGFR-CD-3 T- cell engager)	Phase I/II
9 FORTY SEVEN		Ø GILEAD		\$4.9bn	March 2020	Full company acquisition	magrolimab (CD-47 antibody)	Phase II ready (positive phase Ib data)

significantly undervalued compared to similar competitors

Immutep is currently

Source: goetzpartners Research



FIC	GU	JRE	14:	Immutep	profit and	loss	model

Profit & Loss Statement	2023A	2024E	2025E	2026E	2027E	2028E	2029E	2030E
Jun YE (A\$k except EPS)	30-Jun-23	30-Jun-24	30-Jun-25	30-Jun-26	30-Jun-27	30-Jun-28	30-Jun-29	30-Jun-30
Revenue	5,200	22,412	76,824	48,981	275,133	393,786	539,243	1,066,634
growth	(23%)	331%	243%	(36%)	462%	43%	37%	98%
License income	-	16,315	70,451	46,382	272,627	383,533	530,822	1,052,159
% sales	0%	73%	92%	95%	99%	97%	98%	99%
growth	(100%)		332%	(34%)	488%	41%	38%	98%
Other income	5,200	6,097	6,373	2,600	2,506	10,253	8,421	14,475
% sales	100%	27%	8%	5%	1%	3%	2%	1%
growth	(21%)	17%	5%	(59%)	(4%)	309%	(18%)	72%
R&D and intellectual property	(36,257)	(32,421)	(8,622)	(7,816)	(56,004)	(44,314)	(81,904)	(161,033)
% sales	697%	145%	11%	16%	20%	11%	15%	15%
growth	16%	(11%)	(73%)	(9%)	617%	(21%)	85%	97%
Corporate administrative expenses	(8,680)	(4,170)	(4,437)	(3,302)	(22,631)	(20,322)	(43,784)	(107,321)
% sales	167%	19%	6%	7%	8%	5%	8%	10%
growth	20%	(52%)	6%	(26%)	585%	(10%)	115%	145%
D&A expenses	(2,062)	(971)	(1,135)	(1,103)	(1,022)	(1,064)	(1,160)	(1,321)
% sales	40%	4%	1%	2%	0%	0%	0%	0%
growth	(0%)	(53%)	17%	(3%)	(7%)	4%	9%	14%
Other external expenses	1,903	835	-	-	-	-	-	-
% sales	(37%)	(4%)	0%	0%	0%	0%	0%	0%
growth	255%	(56%)	(100%)					
Total costs & operating expenses	(45,096)	(36,726)	(14,194)	(12,221)	(79,657)	(65,699)	(126,848)	(269,675)
EBIT	(39,896)	(14,315)	62,630	36,760	195,475	328,087	412,394	796,959
Interest expenses	-	-	-	-	-	-	-	-
Profit/Loss before tax	(39,896)	(14,315)	62,630	36,760	195,475	328,087	412,394	796,959
growth	20%	(64%)	(538%)	(41%)	432%	68%	26%	93%
% sales	(767%)	(64%)	82%	75%	71%	83%	76%	75%
Income tax	-	1,431	(12,526)	(11,028)	(58,643)	(98,426)	(123,718)	(239,088)
Tax rate	0%	10%	20%	30%	30%	30%	30%	30%
Net income/loss	(39,896)	(12,883)	50,104	25,732	136,833	229,661	288,676	557,871
Earnings per Share (Basic)	(0.044)	(0.014)	0.056	0.029	0.152	0.255	0.321	0.620
growth	15%	(68%)	(489%)	(49%)	432%	68%	26%	93%
Underlying EPS (Basic)	(0.051)	(0.021)	0.050	0.027	0.150	0.245	0.312	0.605

Source: Company data, goetzpartners Research estimates. Warning Note: Past performance and forecasts are not a reliable indicator of future results or performance. The return may increase or decrease because of currency fluctuations.



Balance Sheet	2023A	2024E	2025E	2026E	2027E	2028E	2029E	20301
Jun YE (A\$k)	30-Jun-23	30-Jun-24	30-Jun-25	30-Jun-26	30-Jun-27	30-Jun-28	30-Jun-29	30-Jun-3
ASSETS								
CURRENT ASSETS	134,965	123,534	174,146	171,877	297,369	515,134	791,279	1,334,139
Cash and cash equivalents	123,418	111,755	162,132	159,622	284,870	502,385	778,275	1,320,874
GST receivable	-	-	-	-	-	-	-	-
Grant and other receivables	7,952	8,111	8,273	8,439	8,608	8,780	8,955	9,134
Other current assets	3,596	3,667	3,741	3,816	3,892	3,970	4,049	4,130
FIXED ASSETS	12,484	11,235	10,933	10,146	10,578	11,570	13,201	17,318
Tangible assets, net	83	121	162	208	258	313	373	440
Plant & Equipment								
Computer								
Furniture and fittings								
Goodwill	-	-	-	-	-	-	-	-
Intangible assets, net	9,490	11,114	10,771	9,939	10,321	11,257	12,828	16,878
Patents	-	-	-	-	-	-	-	-
Intellectual property	9,490	11,114	10,771	9,939	10,321	11,257	12,828	16,878
Other	2,910							
TOTAL ASSETS	147,449	134,769	185,079	182,023	307,947	526,704	804,480	1,351,456
LIABILITIES								
CURRENT LIABILITIES	9,772	9,968	21,291	21,494	21,701	21,913	22,129	22,349
Trade payables	9,025	9,205	9,389	9,577	9,769	9,964	10,163	10,366
Borrowings	-	-	-	-	-	-	-	-
Current tax payable	-	-	-	-	-	-	-	-
Employee benefits	562	574	585	597	609	621	633	646
Other payables	185	189	193	197	200	204	209	213
Deferred revenue	-	-	11,124	11,124	11,124	11,124	11,124	11,124
Warrant liability	-	-	-	-	-	-	-	-
NON-CURRENT LIABILITIES	1,207	379	(10,737)	(21,853)	(32,969)	(44,084)	(55,200)	(66,316
Convertible note liability	835	-	-	-	-	-	-	-
Warrant liability								_
Other liabilities	372	379	387	395	403	411	419	427
Deferred tax liability and other	-	-	-	-	-	-	-	-
Deferred revenue, less of current portion	-	-	(11,124)	(22,248)	(33,371)	(44,495)	(55,619)	(66,743
TOTAL LIABILITIES	10,980	10,347	10,554	(359)	(11,267)	(22,171)	(33,071)	(43,967
EQUITY								
SHAREHOLDERS EQUITY	136,469	124,422	174,525	182,382	319,214	548,876	837,552	1,395,423
Contributed equity	446,272	447,108	447,108	429,232	429,232	429,232	429,232	429,232
Reserves	30,128	30,128	30,128	30,128	30,128	30,128	30,128	30,128
					(140,145)			
Accumulated losses	(339,931)	(352,814)	(302,710)	(276,978)	(140,145)	89,516	378,192	936,064

Source: Company data, goetzpartners Research estimates. Warning Note: Past performance and forecasts are not a reliable indicator of future results or performance. The return may increase or decrease because of currency fluctuations.



FIGURE 16: Immutep cash flow model								
Cash Flow Statement	2023A	2024E	2025E	2026E	2027E	2028E	2029E	2030E
Jun YE (A\$k)	30-Jun-23	30-Jun-24	30-Jun-25	30-Jun-26	30-Jun-27	30-Jun-28	30-Jun-29	30-Jun-30
OPERATING CASH FLOW								
Payments to suppliers and employees	(39,991)	(35,784)	(13,088)	(22,271)	(89,788)	(75,790)	(136,843)	(279,509)
Depreciation & amortisation	1,102	971	1,135	1,103	1,022	1,064	1,160	1,321
License income	-	16,315	70,451	46,382	272,627	383,533	530,822	1,052,159
License fee received	-	-	-	-	-	-	-	-
Interest received	918	958	977	996	1,016	1,037	1,057	1,079
Tax received / paid	-	1,431	(12,526)	(11,028)	(58,643)	(98,426)	(123,718)	(239,088)
Miscellaneous income	62	339	356	374	393	412	433	454
Grant income	3,656	4,800	5,040	1,229	1,097	8,804	6,931	12,942
NET CASH USED IN OPERATING ACTIVITIES	(35,356)	(11,941)	51,210	15,682	126,702	219,571	278,682	548,037
	_							
CASH FLOW FROM INVESTING								
Payments for held-to-maturity investments	-	-	-	-	-	-	_	_
Proceeds from held-to-maturity investments	-	-	-	-	-	-	-	_
Payments for P&E and intangibles	(83)	(507)	(833)	(316)	(1,454)	(2,055)	(2,791)	(5,438)
Proceeds from disposal of P&E	-	-	-	-	-	-	-	-
Acquisitions, net of cash acquired	-	-	-	-	-	-	-	-
Net cash provided by investing activities	(83)	(507)	(833)	(316)	(1,454)	(2,055)	(2,791)	(5,438)
CASH FLOW FROM FINANCING								
Proceeds from issue of shares / options / warrants	80,083	_	_	_	_	_	_	_
Proceeds from borrowings	-	_	_	_	_	_	_	_
Repayment of borrowings	(212)	786	_	(17,876)	_	_	_	_
Transaction costs	(3,849)	-	-	-	-	-	_	_
Net cash provided by financing activities	76,022	786	-	(17,876)	-	-	-	-
Net change in cash and cash equivalents	40,584	(11,662)	50,377	(2,510)	125,247	217,515	275,890	542,599
Effect of exchange rate on cash and cash equivalents	2,839	-	-	-	-	-	-	-
Cash and cash equivalents, beginning of period	79,995	123,418	111,755	162,132	159,622	284,870	502,385	778,275
Cash and cash equivalents, end of period	123,418	111,755	162,132	159,622	284,870	502,385	778,275	1,320,874
Cook and the Manager	(25.420)	(12.440)	FO 377	45.266	125 247	217 515	275 000	F 42 F00
Cash generation/(burn)	(35,439)	(12,448)	50,377	15,366	125,247	217,515	275,890	542,599

Cash generation/(burn) (35,439) (12,448) 50,377 15,366 125,247 217,515 275,890 542,50 Source: Company data, goetzpartners Research estimates. Warning Note: Past performance and forecasts are not a reliable indicator of future results or performance. The return may increase or decrease because of currency fluctuations.



List of Figures

FIGURE 1: Pipeline	1
FIGURE 2: Efti revenue forecasts	2
FIGURE 3: Expected news flow for Immutep in 2023E	3
FIGURE 4: Timeline of first ICI target approvals	4
FIGURE 5: Efti mechanism of action	4
FIGURE 6: Number of LAG-3 targeted products in development	4
FIGURE 7: LAG-3 mechanisms	5
FIGURE 8: Efti combo applications	6
FIGURE 9: Efti's central role in driving an anti-cancer immune response	6
FIGURE 10: Efti revenue forecasts	
FIGURE 11: Relative product value contribution	7
FIGURE 12: Immutep sum-of-the-parts valuation	7
FIGURE 13: Valuations of comparative M&As	
FIGURE 14: Immutep profit and loss model	9
FIGURE 15: Immutep balance sheet model	10
FIGURE 16: Immutep cash flow model	11



COMPANY DESCRIPTION

Immutep (known as Prima BioMed until November 2017) is an Australian clinical-stage biotechnology company that develops immunotherapies for cancer and autoimmune diseases. Immutep is the global leader in the understanding of and in developing therapeutics that modulate Lymphocyte Activation Gene-3 ("LAG-3"). LAG-3 was discovered in 1990 at the Institut Gustave Roussy by Dr Frédéric Triebel, Immutep's Chief Scientific Officer and Chief Medical Officer. The company has three assets in clinical and one asset in preclinical development. The lead product candidate is eftilagimod alpha ("efti"), a first-inclass antigen presenting cell ("APC") activator being investigated in combination with chemotherapy or immune therapy for advanced breast cancer and melanoma. Immutep is dual-listed on the Australian Stock Exchange ("IMM") and on the NASDAQ Global Market ("IMMP") in the US (American Depository Receipts), and has operations in Europe, Australia, and the US. The company has licensing deals with Novartis, GSK and EOC (China only), and clinical trial collaboration and supply agreements with Merck & Co. and Merck KGaA / Pfizer, the latter for lead asset efti.

SCENARIOS

Base Case - GP Investment Case

Immutep generates further clinical data on efti and secures an outlicensing deal over the next 12 - 18 months.

Bluesky Scenario

N/A

Downside risk

Company is unable to generate further positive data on efti and fails to achieve licensing deal.

Peer Group Analysis

SWOT

Strengths: Global leadership position in LAG-3 with 4 LAG-3 related product candidates; many active clinical trials with readouts expected 2023E; strong performance of efti alongside many FDA-approved therapies; established collaborations with big players (Merck (MSD), Merck KGaA / Pfizer, Novartis and GSK).

Weaknesses: Sales growth in China dependent on EOC Pharma collaboration; single asset (efti) accounts for most of value and does not have strong efficacy data as a monotherapy; expired composition of matter patent means efti is only protected by use and formulation patents.

Opportunities: Provide a novel class of immunotherapy for use alongside many existing approved therapies across many cancer and auto-immune indications; efti may become the first immunotherapy licensed for use in mBC; M&A activity in the immune-oncology space.

Threats: Market entry by competitors and alternative therapies may erode sales; EMA and FDA approval for immune-oncology drugs subject to stringent criteria.

INDUSTRY EXPECTATIONS

Immutep is developing immunotherapies for cancer, with a focus on the immune checkpoint LAG-3. The immune checkpoint inhibitor ("ICI") class has experienced rapid adoption since the launch of BMS's Yervoy (ipilimumab) in 2011, owing to their ability to elicit durable responses in 20 - 50% of patients for up to 10 years. The global ICI market was worth \$37bn in 2022 and is expected to be worth nearly \$150bn by 2030, driven largely by expanding use of existing therapies both in approved and new indications. The race is on to develop novel compounds with complementary mechanisms of action for combination therapy able to augment response rate without increasing toxicity, which, if successful, are expected to enjoy rapid uptake.



Important Disclosures: Non-Independent Research

Analyst Certification

I, Dr. Chris Redhead, hereby certify that the views regarding the companies and their securities expressed in this research report are accurate and are truly held. I have not received and will not receive direct or indirect compensation in exchange for expressing specific recommendations or views in this research report.

I, Alexandra Walsh, hereby certify that the views regarding the companies and their securities expressed in this research report are accurate and are truly held. I have not received and will not receive direct or indirect compensation in exchange for expressing specific recommendations or views in this research report.

Meaning of goetzpartners Research Ratings

goetzpartners securities Limited ("GPSL") publishes investment recommendations, which reflect the analyst's assessment of a stock's potential relative return. Our research offers 4 recommendations or 'ratings':

OUTPERFORM - Describes stocks that we expect to provide a relative return (price appreciation plus yield) of 15% or more within a 12-month period.

NEUTRAL - Describes stocks that we expect to provide a relative return (price appreciation plus yield) of plus 15% or minus 10% within a 12-month period.

UNDERPERFORM - Describes stocks that we expect to provide a relative negative return (price appreciation plus yield) of 10% or more within a 12-month period.

NON-RATED – Describes stocks on which we provide general discussion and analysis of both up and downside risks but on which we do not give an investment recommendation.

Companies Mentioned in this report

- (BIOTECHNOLOGY)
- (BMS)
- (NOVARTIS)
- (MERCK (MSD))
- (REGENERON)
- (GSK)
- (PFIZER)
- (MERCK KGAA)
- (FIVE PRIME THERAPEUTICS)
- (TAKEDA)
- (MAVERICK THERAPEUTICS)
- (TURNING POINT THERAPEUTIC)
- Immutep Limited (IMM-AU)

Valuation Methodology

GPSL's methodology for assigning recommendations may include the following: market capitalisation, maturity, growth / value, volatility and expected total return over the next 12 months. The target prices are based on several methodologies, which may include, but are not restricted to, analyses of market risk, growth rate, revenue stream, discounted cash flow (DCF), EBITDA, EPS, cash flow (CF), free cash flow (FCF), EV/EBITDA, P/E, PE/growth, P/CF, P/FCF, premium (discount)/average group EV/EBITDA, premium (discount)/average group P/E, sum of the parts, net asset value, dividend returns, and return on equity (ROE) over the next 12 months.

Frequency

This research will be reviewed at a frequency of 3 months. Any major changes to the planned frequency of coverage will be highlighted in future research reports.

Conflicts of interest

GPSL is required to disclose any conflicts of interest which may impair the firm's objectivity with respect to any research recommendations contained herein. Please click on the link to view the latest version of our Conflicts of Interest policy.

We are also required to disclose any shareholdings of the firm or our affiliates in any relevant issuers which exceed 5% of the total issued share capital or any other significant financial interests held:

GPSL shareholdings in relevant issuers >5% - None.

GPSL wishes to disclose that it is party to a formal client agreement with Immutep Limited relating to the provision of advice and equity research services.

To avoid potential conflicts of interest arising, restrictions on personal account dealing are placed on analysts and other staff. The firm's personal account dealing policy expressly prohibits staff and / or relevant connected persons from dealing in the securities of a relevant issuer. Analysts must not trade in a manner contrary to their published recommendation or deal ahead of the publication of any research report.



If our contractual relationship with a client ceases, then please be advised that GPSL will no longer publish equity research on the specific client and any recipients of our equity research publications should not rely on our forecasts / valuation that have previously been published in the last full company research publication. Please note that GPSL will not publish a cessation of coverage notice to the market. Also, in accordance with the provision of MiFID2 – if any of our clients are not contractually paying GPSL to write and publish equity research, then we will not publish any future equity research publications to the market on the issuer until all of our unpaid fees have been fully paid.

To comply with the regulatory requirement to disclose. We disclose the monthly proportion of recommendations that are OUTPERFORM, NEUTRAL, UNDERPERFORM and NON-RATED. We also disclose a summary of the history of our analysts' investment recommendations (in accordance with EU MAR rules effective 3rd July 2016), goetzpartners publishes this information on the following link: Research Summary.

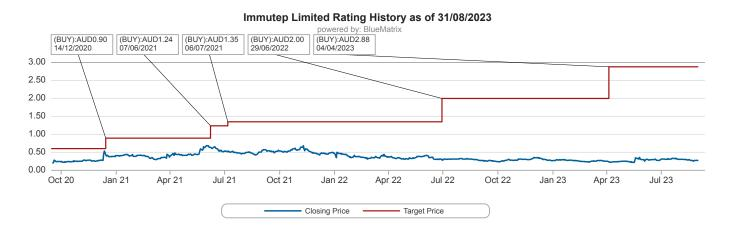
Country-Specific Disclosures

United Kingdom: goetzpartners securities Limited ("GPSL") is authorised and regulated by the Financial Conduct Authority ("FCA"); registered in England and Wales No. 04684144; Registered Office / Address: The Stanley Building, 7 Pancras Square, London, N1C 4AG, England, UK; telephone +44 (0)20 3859 7725. GPSL's FCA Firm Reference Number is: 225563. In the United Kingdom and European Economic Area, this research report has been prepared, issued and / or approved for distribution by GPSL and is intended for use only by persons who have, or have been assessed as having, suitable professional experience and expertise, or by persons to whom it can be otherwise lawfully distributed. It is not intended to be distributed or passed on, directly or indirectly, to any other class of persons. This marketing communication is classed as 'non-independent research' and, as such, has not been prepared in accordance with legal requirements designed to promote the independence of investment research. GPSL has adopted a Conflicts of Interest management policy in connection with the preparation and publication of research, the details of which are available upon request in writing to the Compliance Officer or on the web link above in the Conflicts of Interest section above. GPSL may allow its analysts to undertake private consultancy work. GPSL's conflicts management policy sets out the arrangements that the firm employs to manage any potential conflicts of interest that may arise as a result of such consultancy work.

Other EU Investors: This research report has been prepared and distributed by GPSL. This research report is a marketing communication for the purposes of Directive 2004/39/EC (MiFID). It has not been prepared in accordance with legal requirements designed to promote the independence of investment research, and it is not subject to any prohibition on dealing ahead of the dissemination of investment research. GPSL is authorised and regulated in the United Kingdom by the FCA in connection with its distribution and for the conduct of its investment business in the European Economic Area. This research report is intended for use only by persons who qualify as professional investors or eligible counterparties (institutional investors) in the applicable jurisdiction, and not by any private individuals or other persons who qualify as retail clients. Persons who are unsure of which investor category applies to them should seek professional advice before placing reliance upon or acting upon any of the recommendations contained herein.

U.S. PERSONS: This research report has been prepared by GPSL, which is authorised to engage in securities activities in England and Wales and to conduct designated investment business in the European Economic Area. GPSL is not a registered broker-dealer in the United States of America and therefore is not subject to U.S. rules regarding the preparation of research reports and the independence of research analysts. This research report is provided for distribution in the United States solely to "major U.S. institutional investors" as defined in Rule 15a-6 under the Securities Exchange Act of 1934.

Other countries: Laws and regulations of other countries may also restrict the distribution of this research report. Persons in possession of research publications should inform themselves about possible legal restrictions and observe them accordingly.



Risks

This is a marketing communication as defined by the Financial Conduct Authority ("FCA"). The information herein is considered an acceptable minor non-monetary benefit as defined under FCA COBS 2.3A19(5). Information relating to any company or security is for information purposes only and should not be interpreted as a solicitation to buy or sell any security or to make any investment. The information in this research report has been compiled from sources believed to be reliable, but it has not been independently verified. No representation is made as to its accuracy or completeness, no reliance should be placed on it and no liability is accepted for any loss arising from reliance on it, except to the extent required by the applicable law. All expressions of opinion are subject to change without notice.



Opinions, projections, forecasts or estimates may be personal to the author and may not reflect the opinions of goetzpartners securities Limited ("GPSL"). They reflect only the current views of the author at the date of the research report and are subject to change without notice. GPSL's research reports are not intended for Retail Clients as defined by the FCA. This research report is intended for professional clients only. Research reports are for information purposes only and shall not be construed as an offer or solicitation for the subscription or purchase or sale of any securities, or as an invitation, inducement or intermediation for the sale, subscription or purchase of any securities, or for engaging in any other transaction. The analysis, opinions, projections, forecasts and estimates expressed in research reports were in no way affected or influenced by the issuer. The authors of research reports benefit financially from the overall success of GPSL. The investments referred to in research reports may not be suitable for all recipients. Recipients are urged to base their investment decisions upon their own appropriate investigations. Any loss or other consequence arising from the use of the material contained in a research report shall be the sole and exclusive responsibility of the investor and GPSL accepts no liability for any such loss or consequence. In the event of any doubt regarding any investment, recipients should contact their own investment, legal and / or tax advisers to seek advice regarding the appropriateness of investing. Some of the investments mentioned in research reports may not be readily liquid investments which may be difficult to sell or realise. Past performance and forecasts are not a reliable indicator of future results or performance. The value of investments and the income derived from them may fall as well as rise and investors may not get back the amount invested. Some investments discussed in research publications may have a high level of volatility. High volatility investments may experience sudden and large falls in their value which may cause losses. Some of the information or data in this research report may rely on figures denominated in a currency other than that of GBP (the currency should be stated), the return may increase or decrease as a result of currency fluctuations. International investment includes risks related to political and economic uncertainties of foreign countries, as well as currency risk. To the extent permitted by applicable law, no liability whatsoever is accepted for any direct or consequential loss, damages, costs or prejudices whatsoever arising from the use of research reports or their contents.

GPSL record electronic and phone communications in accordance with FCA and MiFID2 regulations, they are monitored for regulatory and training purposes.

Compensation

GPSL has received compensation from Immutep Limited for the provision of equity research and / or advisory services within the previous twelve months.

IMM-AU AUD2.880 | Company Update 13 September 2023

goetzpartners securities Limited

The Stanley Building, 7 Pancras Square, London, N1C 4AG, England, UK.

Tel: +44 (0)203 859 7725

www.goetzpartnerssecurities.com